

gully grab - square 150x150

<https://ehle-hd.com/en/product/gully-grab-square-150x150/>



The **gully grab square scoop 150 x 150 mm** with the hinged bowl cleans out mud, silt, leaves, stones, solid objects from manholes, gullies, septic tanks etc. Bowl opens and closes using tee handle at the top of the central shaft.





Our gully grab cleaners are available in 2 versions. With a fixed working depth of 2 m or in a divisible version, which can be used with additional extension sets up to a total depth of max. 4 m (recommended).

Features

Available in 2 versions

- fixed working depth of 2 m
- can be extended up to 4 m (set consists of a 1 m base unit + 1 m extension)
- max. 4 m total length recommended
- the separable devices can be transported in a space-saving manner

Attributes

Image	SKU	Productname	Attributes	LxWxH & Weight
	101883	gulley grab - square 150x150 / 2 m	type: 150 x 150 mm construction: not extensible length: 2 m	2000 x 150 x 150 mm 2.70
	1130193	gulley grab - square 150x150 / separable / 2 m	type: 150 x 150 mm construction: extendable length: 2.0 - 4.0 m	1000 x 150 x 150 mm 3.50
	1130196	gulley grab - Extension set 1 m	type: extension length: 1 m	1000 x 40 x 40 mm 0.90
	101888	carrying bag for gully grabs	material: PVC tarpaulin	2200 x 250 x 250 mm 1.15